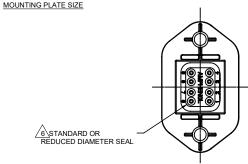
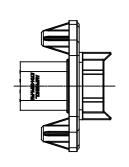
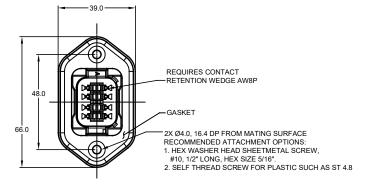


	REVISIONS						
REV	ECO	DESCRIPTION	DATE	BY	APPR		
A1	-	RELEASE	29JUN15	JAH			
A2	-	UPDATE APPEARANCE	20APR16	JARRY	TOMMY		
А3	-	ADDED -15 & -16 OPTIONS ADDED COLORS TO NOTE #1	23MAR18	JAH			







### NOTES: UNLESS OTHERWISE SPECIFIED

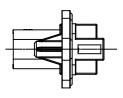
# 1. MATERIAL:

HOUSING: THERMOPLASTIC; COLOR: PER KEY OPTION END CAP: THERMOPLASTIC; COLOR: BLACK STRAIN RELIEF CAP: THERMOPLASTIC; COLOR: BLACK SEALS: SILICONE RUBBER; COLOR: RED

2. MODIFICATIONS: FLANGE, GASKET, END CAP (OPT), STRAIN RELIEF CAP (OPT), REDUCED DIAMETER SEAL (OPT).

#### 3. SPECIFICATIONS:

- 3.1 CURRENT RATING: 13 AMPS
- 3.2 OPERATING TEMPERATURE: -55°C TO +125°C
- 3.3 DIELECTRIC WITHSTANDING VOLTAGE: LESS THAN 2 MILLIAMPS CURRENT LEAKAGE @ 1500 VOLTS AC.
- 3.4 INSULATION RESISTANCE: 1000 MEGOHMS MIN @ 25°C.
- 3.5 MOISTURE RESISTANCE: IP67 ( MATED CONDITION )
- 3.6 MATING CYCLE DURABILITY: 100 CYCLES
- 3.7 RoHS COMPLIANT
- 4. MATING PART: AT06-08SX\* PLUG ( X = A,B,C,D KEYS; \* = MODIFICATIONS AND COLORS )
- 5. ALL DIMENSIONS ARE FOR REFERENCE USE ONLY.





(ni 880.)

#### REDUCED DIAMETER SEAL:

CONTACT SIZE	MIN. INSUL O.D.	MAX. INSUL O.D.	TYPICAL WIRE RANGE	
16 1.35 mi (.053 ir		3.05 mm (.120 in)	14 - 20 AWG	
STANDARD SEAL:				

ANDARD SEAL.				
ONTACT SIZE	MIN. INSUL O.D.	MAX. INSUL O.D.	TYPICAL WIRE RANGE	
16	2.24 mm	3.68 mm	14 - 20 AWG	

(.145 in)



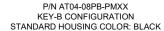
END CAP



AT04-08PX-PMXX

REV: A3 SH: 1

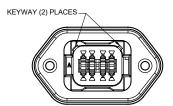
	SEE SHEET	2 FOR KEYS			
	PART NUMBER			DESCRIPTION	ITEN
QUANTITY		MA	TERI	ALS LIST	
UNLESS OTHER	WISE SPECIFIED	SIGNATURE	S DATE	Amphanal	
Tolerances are a     PL DEC ±0.30		DRAWN: J. HEAD	14JUL15	Amphenol	
2 PL DEC ±0.15 3 PL DEC ±0.08	Angles ±1°	CHECKED:	Sine Systems - www.amphenol-sine.co		
3) Note reference	= X	ENGINEER:		44724 Morley Drive	
MATERIAI SPECIFICA	TIONS	APPROVAL:		Clinton Township, MI 48036	
		CUSTOMER:		RECEPTACLE, 8 PIN, AT SERIES,	
	THIS DRAWING I		ED FOR IGN FEATURES.	W/FLANGE	
PROCESS SPECIFICATIONS:  SPECIFICATIONS AND PERI SHOWN HEREON ARE THE THE AMPHENOL CORPORA OF REPRODUCTION ARE IN DIMENSIONS ARE SUBJECT.		RFORMANCE DAT E PROPERTY OF ATION. NO RIGHT MPLIED. ALL	B C- AT04-08PX-PMXX	A3	
NEXT ASSY:		MANUFACTURING VARIAT		SCALE: NONE SHEET 1 0	- 2



KEYWAY (2) PLACES -

# P/N AT04-08PC-PMXX KEY-C CONFIGURATION STANDARD HOUSING COLOR: GREEN

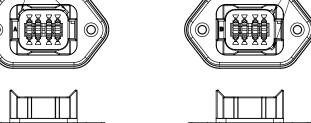
## P/N AT04-08PD-PMXX **KEY-D CONFIGURATION** STANDARD HOUSING COLOR: BROWN

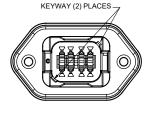


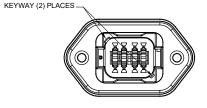
P/N AT04-08PA-PMXX

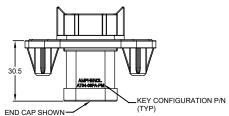
KEY-A CONFIGURATION

STANDARD HOUSING COLOR: GREY

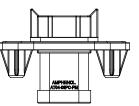














Γ	KEY-A CONFIGURATION			
Γ	PART NUMBER	SEAL	END CAP	STRAIN RELIEF
H	AT04-08PA-PM11	STANDARD	NO	NO
H	AT04-08PA-PM12	REDUCED DIA.	NO	NO
t	AT04-08PA-PM13	STANDARD	YES	NO
T	AT04-08PA-PM14	REDUCED DIA.	YES	NO
Γ	AT04-08PA-PM15	STANDARD	NO	YES
Ε	AT04-08PA-PM16	REDUCED DIA.	NO	YES

KEY-	KEY-B CONFIGURATION				
PART NUMBER	SEAL	END CAP	STRAIN RELIEF		
AT04-08PB-PM11	STANDARD	NO	NO		
AT04-08PB-PM12	REDUCED DIA.	NO	NO		
AT04-08PB-PM13	STANDARD	YES	NO		
AT04-08PB-PM14	REDUCED DIA.	YES	NO		
AT04-08PB-PM15	STANDARD	NO	YES		
AT04-08PB-PM16	REDUCED DIA.	NO	YES		

KEY-C CONFIGURATION				
PART NUMBER	SEAL	END CAP	STRAIN RELIEF	
AT04-08PC-PM11	STANDARD	NO	NO	
AT04-08PC-PM12	REDUCED DIA.	NO	NO	
AT04-08PC-PM13	STANDARD	YES	NO	
AT04-08PC-PM14	REDUCED DIA.	YES	NO	
AT04-08PC-PM15	STANDARD	NO	YES	
AT04-08PC-PM16	REDUCED DIA.	NO	YES	

KEY-D CONFIGURATION			
PART NUMBER	SEAL	END CAP	STRAIN RELIEF
AT04-08PD-PM11	STANDARD	NO	NO
AT04-08PD-PM12	REDUCED DIA.	NO	NO
AT04-08PD-PM13	STANDARD	YES	NO
AT04-08PD-PM14	REDUCED DIA.	YES	NO
AT04-08PD-PM15	STANDARD	NO	YES
AT04-08PD-PM16	REDUCED DIA.	NO	YES

	PART N	IUMBER		NUMBER DESCRIPTION		ITEM
QUANTITY		MA	TERL	ALS LI	ST	
UNLESS OTHER  1) All dimensions at 2) Tolerances are at 1 PL DEC ±0.30		SIGNATURE DRAWN: J. HEAD	_	<b>/</b>	Amphenol	
2 PL DEC ±0.15 3 PL DEC ±0.08 3) Note reference	Angles ±1°	CHECKED: ENGINEER: APPROVAL:		Sine Systems - www.amphenol-sine.com 44724 Morley Drive Clinton Township, MI 48036		
MATERIAL SPECIFICA	ITIONS:	CUSTOMER: THIS DRAWING IS SUPPLI		RECEPTACLE, 8 PIN, AT SERIES, W/FLANGE		
PROCESS SPECIFICATIONS:  INFORMATION ONLY. DESIGN FEATURES, SPECEPLATIONS and PERFORMANCE DATA. THE AMPLIENCE DATA THE AMPLIENCE DATA THE AMPLIENCE CORPORATION NO RIGHTS OF REPRODUCTION ARE IMPLED. AND AMPLIENCE DATA SETS.  MEXT ASSY. MANUFACTIONS ARE SUBJECT TO NORMAL MANUFACTIONS VARIATIONS.		B C-	AT04-08PX-PMXX	A3		

# **AT Series™** - Contact Size 16 Options

	Machined Contacts, Sockets & Pins					
Part Number	Part Number Description		AWG	Туре		
AT60-215-1631	Male Contact - Pin, Gold-plated	16	14	Machined		
AT62-209-1631	Female Contact - Socket, Gold-plated	16	14	Machined		
AT60-215-16141	Male Contact - Pin, Nickel-plated	16	14	Machined		
AT62-209-16141	1 Female Contact - Socket, Nickel-plated 16 14 Mach		Machined			
AT60-202-1631	Male Contact - Pin, Gold-plated 16 16-20 Ma		Machined			
AT62-201-1631	Female Contact - Socket, Gold-plated	16	16-20	Machined		
AT60-202-16141	Male Contact - Pin, Nickel-plated 16 16-20 Mad		Machined			
AT62-201-16141	Female Contact - Socket, Nickel-plated	16	16-20	Machined		
AT60-202-1631-22	Male Contact - Pin, Gold-plated	16	22-24	Machined		
AT62-201-1631-22	Female Contact - Socket, Gold-plated	16	22-24	Machined		
AT60-202-16141-22	Male Contact - Pin, Nickel-plated	16	22-24	Machined		
AT62-201-16141-22	Female Contact - Socket, Nickel-plated	16	22-24	Machined		

	Tooling - Machined Contacts				
Part	Part Number	Description			
	CA-5D12	Universal Hand Crimp Tool, Size 12/16/20 (Machined contacts only)			
3	CA-5E12	Pneumatic Crimp Tool, Size 12/16/20 (Machined contacts only)			

	Contact Removal Tools			
Part	Part Number	Description		
3	ATRT-100	Used for removal of contacts for A Series™ products		
	AT11-310-1605	Contact Removal Tool, Plastic, Size 16		
	A114017	Sealing Plug, Size 16, White		

Stamped & Formed Contacts, Sockets & Pins					
Part Number	Description	Size	AWG	Туре	
AT60-14-0144	Male Contact - Pin, Gold-plated	16	14-16	Stamped & Formed	
AT62-14-0144	Female Contact - Socket, Gold-plated	16	14-16	Stamped & Formed	
AT60-14-0122	Male Contact - Pin, Nickel-plated	16	14-16	Stamped & Formed	
AT62-14-0122	Female Contact - Socket, Nickel-plated	16	14-16	Stamped & Formed	
AT60-16-0144	Male Contact - Pin, Gold-plated	16	16-18	Stamped & Formed	
AT62-16-0144	Female Contact - Socket, Gold-plated	16	16-18	Stamped & Formed	
AT60-16-0122	Male Contact - Pin, Nickel-plated	16	16-18	Stamped & Formed	
AT62-16-0122	Female Contact - Socket, Nickel-plated	16	16-18	Stamped & Formed	
AT60-16-0644	Male Contact - Pin, Gold-plated	16	18-20	Stamped & Formed	
AT62-16-0644	Female Contact - Socket, Gold-plated	16	18-20	Stamped & Formed	
AT60-16-0622	Male Contact - Pin, Nickel-plated	16	18-20	Stamped & Formed	
AT62-16-0622	Female Contact - Socket, Nickel-plated	16	18-20	Stamped & Formed	
AT60-16-0844	Male Contact - Pin, Gold-plated	16	20-22	Stamped & Formed	
AT62-16-0844	Female Contact - Socket, Gold-plated	16	20-22	Stamped & Formed	
AT60-16-0822	Male Contact - Pin, Nickel-plated	16	20-22	Stamped & Formed	
AT62-16-0822	Female Contact - Socket, Nickel-plated	16	20-22	Stamped & Formed	

Tooling - Stamped & Formed Contacts				
Part	Part Number	Description		
	MFX-3950	Crimp Die - Size 16, 18-20AWG (S&F contacts only)		
	MFX-3953	Crimp Die - Size 16, 16-18AWG (S&F contacts only)		
	MFX-3975	Crimp Die - Size 16, 14-16AWG (S&F contacts only)		
	MFX-3990	Crimp Die - Size 16, 20-22AWG (S&F contacts only)		
	ATT-16-00	Hand Crimp Tool - Size 16, 14-16AWG (S&F contacts only)		
	ATT-16-01	Hand Crimp Tool - Size 16, 18-20AWG (S&F contacts only)		
	ATT-1612-03	Hand Crimp Tool - Size 16, 20-22AWG (S&F contacts only)		

Amphenol Sine Systems 44724 Morley Drive Clinton Township, MI 48036 USA www.amphenol-sine.com 09/2021